Base–Shaped Coaxial Feed Microstrip Patch Antenna for WLAN and WIMAX Applications

MONIKA MOHINANI¹, SHAILESH KUMAR²

¹M.tech. Scholar, Department of Digital Communication Eng., Shekhawati Institute of Engineering and Technology, Sikar, Rajasthan

²Assistant Professor, Department of Digital Communication Eng., Shekhawati Institute of Engineering and Technology, Sikar, Rajasthan

Abstract -- Micro strip patch antennas are mostly known for their versatility in terms of possible geometries that makes them used for many different situations. In this paper, a Base-shaped coaxial feed microstrip patch antenna has been designed. The antenna is designed to operate between 5.725 to 5.85 GHz frequency bands. Here Ansot's HFSS software has been used for designing the proposed antenna. The FR4 epoxy dielectric material of relative permittivity 4.4 and loss tangent of 0.0013 having the thickness of 1.6 mm is used as a substrate of the proposed antenna.

Indexed Terms: Base-shaped, Coaxial feed, HFSS, WiMAX and WLAN

I. INTRODUCTION

The antenna is very important element of wireless communication as it is used for a transmitting and receiving electromagnetic waves. Microstrip patch antennas are gaining applicable in wireless communications due to many uses like low profile, less weight, low cost, and ease of integration with microstrip circuits (C. A. Balanis, 2007; R. Garg, 2001). But, the main disadvantage of microstrip antennas is the small bandwidth. Many methods have been proposed to improve the bandwidth (Dharmendra Rishiwar, 2013; Meenal Kate, 2016; R. Mishra, 2015; Dinesh Pratap Singh, 2016). Some of the Base-shaped patch antenna is presented in (Devan Bhalla, 2013; Ram Krishan, 2015; R. Mishra, 2015; Apporva Jain, 2016; B. Karthik, 2018) So, improvement of large bandwidth becomes an important need for many applications such as for high speed networks.

Now a day, high-speed wireless computer networks have attracted the attention of researchers, especially in the 5-6 GHz band (e. g. WiMax and IEEE 802.11a Indoor and Outdoor WLAN). This typeof networks have the ability to provide high-speed connectivity (>50 Mb/s) between notebook computers, PCs, personal organizers and other wireless digital appliances.

In this paper, a simple Base-shaped microstrip patch antenna is presented. The Ansoft's HFSS which is the industry standard simulation tool for 3D full-wave electromagnetic field simulation based on Finite Element Method (FEM) has been used for simulation purposes.

II. ANTENNA DESIGN

The side view of the microstrip antenna structure has been shown in Fig. 1. At the begging a simple rectangular microstrip patch antenna has been taken. Dimension of the antenna is calculated from the basic patch antenna equations (C. A. Balanis, 2007) and appropriate changes have been done to make a Base shape patch antenna. Coaxial feeding is chosen for the excitation of the proposed antenna.

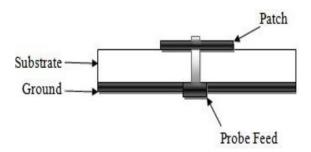


Fig.1 Side view of the proposed antenna structure

Fig.2 shows the patch antenna of the proposed antenna. The proposed antenna with design parameters resonates at 5.725GHz to 5.85GHz has been shown in Table 1.

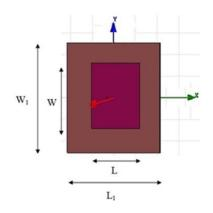


Fig.2 Base-shaped patch

Table1 Parameter of the optimized Base-shaped patch antenna

Parameter	Dimension(mm)
L	11.2
W	15.2
L ₁	21.46
W_1	25.47
Н	1.6

III. RESULTS

From the Fig 3, the graph shows that the return loss below -10 dB is started from 5.6496 GHz to 5.9102 GHz which covers the entire range of WiMaX and WLAN applications. The bandwidth of the proposed antenna is 260.06 MHz. Fig.4 shows that the circle is close to VSWR = 2 circle in the smith chart.

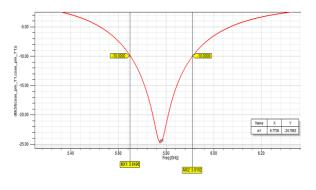


Fig.3 Return loss plot of optimized antenna Baseshaped

The radiation pattern can be shown in Fig. 5 at the 5.725GHz frequency. The radiation pattern shows that the antenna radiates more power in a certain direction than another direction.

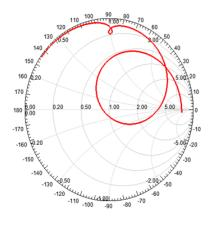


Fig.4 Smith chart of Base-shaped patch antenna

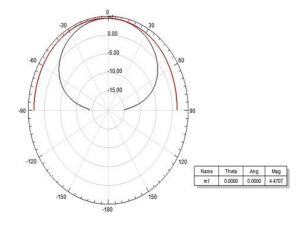


Fig.5 Radiation pattern of Base-shaped patch antenna

From the Fig.6 we can be seen that the VSWR lies below the value 2 from 5.6496 GHz to 5.9102 GHz frequency.

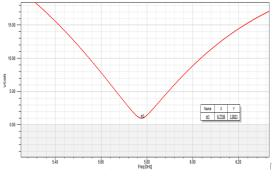


Fig.6 VSWR of Base-shaped patch antenna

IV. CONCLUSION

In this paper, a Base-shaped patch antenna has been designed with coaxial feeding technique. At begging rectangular shape patch is simulated and different results are plotted. The return loss plot of the proposed antenna has been shown that the antenna starts resonant from 5.6496 GHz to 5.9102 GHz having return loss of -24.7883 dB frequency band. This Show that the proposed antenna can be used for WiMaX, WLAN and other high-speed wireless communications.

REFERENCES

- C. A. Balanis (2007), Antenna Theory: Analysis and Design, ISBN: 978-81-256-2422-8, New York: John Wiley & Sons.
- [2] Dharmendra Rishishwar, Laxmi Shrivastav, "Rectangular Microstrip Dual Patch Antenna to Enhance Bandwidth at 2.4 GHz for WLAN Applications", International Journal of Advanced Research in Computer Science & Technology, ISSN: 2347 – 9817, Vol. 1 Issue No. 1, Page(s) 39-41, 2013.
- [3] Meenal Kate & Anjana Goen, "Survey on Microstrip Patch Antenna for Dual Band WLAN Applications", Imperial Journal of Interdisciplinary Research, ISSN: 2454-1362, Vol.2, Issue No.10, Page(s) 1496-1500, 2016.
- [4] R. Mishra, P. Kuchhal, A. Kumar, "Effect of Height of the Substrate and Width of the Patch on the Performance Characteristics of Microstrip Antenna", International Journal of Electrical and Computer Engineering, ISSN: 2088-8708, Vol. 5, Issue No. 6, Page(s)1441-1445, 2015.
- [5] Dinesh Pratap Singh, Virendra Singh, "Design and Analysis of Multiband Slotted Microstrip Antenna for Wireless Applications WLAN/WiMAX", International Journal of Advanced Research in Computer Engineering & Technology, ISSN: 2278-1323, Vol. 5, Issue No. 5, Page(s) 1685-1687, 2016.
- [6] Devan Bhalla, Krishan Bansal, "Design of a Rectangular Microstrip Patch Antenna Using Inset Feed Technique", IOSR Journal of Electronics and Communication Engineering, ISSN: 2278-8735, Vol.7, Issue No. 4, Page(s) 08-13, 2013.
- [7] Ram Krishan, Dr. Vijay Laxmi, "Design of Microstrip Antenna for Wireless Local Area Network", International Journal of Computer Science and Mobile Computing, ISSN: 2320-088X, Vol. 4, Issue No. 4, Page(s) 361-365, 2015.

- [8] Apoorva Jain, "Design of Rectangular Microstrip Patch Antenna for Wi-Fi", International Journal of Engineering and Computer Science, ISSN: 2319-7242, Vol. 5, Issue No. 7, Page(s) 17268-17272, 2016.
- [9] B. Karthik, S.P.Vijayaragavan and M.Sriram, "Microstrip Patch Antenna for Wireless LAN", International Journal of Pure and Applied Mathematics, ISSN: 1311-8080, Vol. 118, Issue No. 18, Page(s) 25-33, 2018.