Forward Stepwise Regression Based Load Balanced Energy Efficient Routing in Manet

R. NAVAMANI¹, DR. N. ELAMATHI²

¹ Ph. D Research Scholar (PT), Periyar University, Salem ² Assistant Professor. Trinity College For Women, Namakkal

Abstract- Mobile Ad hoc Network (MANET) is a network architecture distributed without any fixed infrastructure. Network nodes communicate with each other without any static infrastructure. The transmission range of the node is limited to the region around the node. Therefore, load-balanced routing is one of the key challenges for effective communication. A novel technique called Forward Stepwise Regression-based Load Balanced Energy Efficient Routing (FSR-LBEER) technique is introduced in MANET. The main objective of the FSR-LBEER technique is to perform efficient routing with minimum energy consumption and routing overhead. Initially, the number of mobile nodes are taken and combined to form the whole network. For each mobile node in the network, residual energy, distance, and bandwidth is estimated for constructing the route paths. Forward Node Selective Stepwise Regression is applied to select the neighboring node with higher residual energy, minimum distance, and lesser bandwidth utilization. The process gets repeated until it identifies the suitable neighboring mobile nodes between source and destination. Then the route path discovery is carried out using two control messages namely route request and route reply. In this way, multiple route paths are established in the mobile network for data transmission. During the data transmission process any link failure occurs, the stable alternate path is chosen from the available paths based on the better link connectivity and the data packets get transmitted to the destination node. In this way, the loadbalanced routing gets achieved. *Experimental* evaluation of the FSR-LBEER technique is carried out on factors such as energy consumption, packet delivery ratio, packet loss rate, delay, and routing overhead with respect to the number of mobile nodes and data packets. The observed results from the simulation show that the FSR-LBEER technique efficiently increases the data packet delivery and minimizes the energy consumption, packet loss rate, delay, and routing overhead than the conventional routing techniques.

Indexed Terms- MANET, Load balanced routing, Forward Node Selective Stepwise Regression, route discovery, route maintenance

I. INTRODUCTION

MANET is a group of wireless mobile nodes that structure a temporary dynamic and independent infrastructure with a central management facility. Higher energy consumption is a major problem in MANET technology. Thus, the MANET uses the multipath routing to achieve an excellent network performance in terms of network-load-balancing in the high mobility nodes scenarios. Due to the random mobility, the link broken frequently occurs and also uses the alternative multipath to shorten the time of routing reconstruction. Therefore, an efficient machine learning method is required for reliable communication in an unstable network topology.

A Hybrid model based multipath routing (HM-MPR) technique was introduced in [1] for enhancing the efficiency and reliability of routing by selecting the position of the node. The designed technique failed to improve the routing with minimum delay tolerance. Mobility, Contention window, and Link quality sensitive multipath Routing (MCLMR) technique were designed in [2] to identify the intermediate nodes for best route selection. The MCLMR technique increases the throughput and reduces the delay, as well as packets loss but the scheme was not applied for large-scale network deployments as well as multi-hop communication systems.

An Energy consumption-based multipath routing method was designed in [3] using opposition genetic-

based fish swarm optimization. The designed method failed to consider the different behaviors of the node such as bandwidth for improving the routing performance and minimizes the delay. An efficient load balancing with the energy constraint routing method was developed in [4] to forward the packets with better stability. The designed technique failed to increase the load balancing with better efficiency. A load-balancing Ad-hoc On-demand Multipath Distance Vector (LBA-AOMDV) was developed in [5] to maintain the load between the nodes using multipath routes. The designed technique failed to minimize the routing overhead.

A QoE-driven multipath TCP (MPTCP)-based data delivery method was introduced in [6] for loadbalanced routing. However, the efficiency of the data delivery with a better application-level QoE was not achieved. Ant-based efficient energy and balanced load routing technique were developed in [7] to find the optimal path convergence for transmission. The designed technique failed to minimize the packet drop during data transmission.

An intelligent energy-aware efficient routing was introduced in [8] to enhance the data packet delivery with lesser delay. The designed routing technique failed to obtain the link stability between the mobile nodes for improving the routing efficiency. Mobility, Residual energy, and Link quality Aware Multipath (MRLAM) routing technique were developed in [9]. The designed multipath routing technique finds an optimal stable route with energy-efficient nodes. But the performance of the packet delivery ratio was not improved.

Bat Optimized Link State Routing (BOLSR) protocol was designed in [10] to improve the data transmission based on energy and bandwidth usage. The protocol minimizes the routing overhead ratios and delays but higher throughput was not achieved.

1.1 Our contributions

The above-said problem is solved by introducing the novel machine learning-based load-balanced energyefficient routing in MANET. The major contribution of the proposed FSR-LBEER technique is summarized as given below,

- A novel routing technique called FSR-LBEER is introduced for link quality-aware multipath routing which takes into consideration the status of the three-evaluation metrics such as the bandwidth, energy, and distance
- To improve the packet delivery ratio, an FSR-LBEER technique uses the forward stepwise regression. The regression function analyzes the node behaviors and finds the energy-efficient mobile nodes as a forwarding node.
- To improve the throughput and minimizes the delay of data transmission, an FSR-LBEER technique finds the optimal route with a stable link between the node whenever the link failure occurs.
- Finally, the extensive and comparative simulation was conducted and also performs the quantitative analysis based on the different performance metrics

1.2 Paper structure

The remaining of the paper is arranged as follows: Section 2 explains the related works of the different routing techniques in MANET. Section 3 presents the main contribution of this proposed work with a neat diagram. Sections 4 and 5 explain the simulation model and parameters, the evaluation metrics, and experimental results and discussion respectively. Finally, Section 6 concludes the presented work.

II. RELATED WORKS

A stable and energy-efficient routing algorithm was introduced in [11] using the learning automata (LA) theory to find the best available routes. The designed algorithm increases the packet delivery and minimizes the delay but the higher throughput was not achieved. A Reliable opportunistic routing technique was designed in [12] based on gradient forwarding to achieve a higher packet delivery ratio. But it failed to apply the machine learning technique to find the energy-efficient node for obtaining a higher packet delivery ratio.

A quality-of-service load balanced connected dominating set based searching technique was introduced in [13] to enhance the network lifetime and minimizes the routing overhead. But the designed technique was not efficient to minimize the delay since it failed to perform the link stability-based routing. A dynamic energy ad-hoc on-demand distance vector routing protocol (DE-AODV) was developed in [14] to reduce the packet delay as well as energy consumption. The model increases the throughput but the overhead was not minimized.

A Transition State MAC Protocol (TSMP) was designed in [15] for improving the energy-efficient routing with lesser overhead and delay. However, the higher packet delivery ratio was not achieved. An efficient power-aware routing (EPAR) technique was developed in [16] to improve the reliable packets transmitting on a particular link. The designed technique minimizes the energy consumption and routing overhead but a higher data delivery ratio was not achieved.

An energy-efficient routing approach (EE-RA) was designed in [17] to minimize the network overhead and increase the throughput. The approach failed to consider the bandwidth to improve load-balanced data delivery. A load-balancing routing method was introduced in [18] for ad hoc networks and minimizing the packet loss ratio and delay. The designed method failed to consider the energy-aware routing in MANET. An Integer Linear programming model was developed in [19] to improve the energy-efficient routing with minimum delay and bandwidth consumption. But the performance of routing overhead was not minimized. In [20], a Synchronized Fuzzy Ant System (SynFAnt) was introduced to find optimal routing of data packets transmitted across the network. Though the system decreases the route maintenance, the energy optimal load-balanced routing was not achieved.

III. METHODOLOGY

A MANET is a collection of wireless mobile hosts structuring a temporary network without the help of any stand-alone infrastructure management. Mobile Ad-hoc networks are self-organizing multi-hop wireless networks where the network structure changed dynamically. This is mainly due to the mobility of the nodes in MANET. The nodes in these networks cooperate in a significant manner to provide high-quality communication. The nodes in MANET have limited bandwidth, battery power, buffer space, and so on. So it is essential to find the multiple feasible paths between a specified source and destination pair and then distributing the total set of data of packets from the source to the destination along the possible paths. Apart from the reduced time of routing all the message packets through multiple paths, another advantage is to increase the load-balanced routing for minimizing the delay and improving the data transmission. Based on the above motivation, a new technique called the FSR-LBEER technique is introduced for improving the load-balanced routing in MANET.

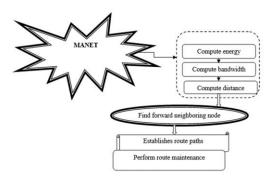


Figure 1 Architecture of the FSR-LBEER technique

Figure 1 given above illustrates the architecture of the proposed FSR-LBEER technique to improve the routing performance in MANET. A collection of autonomous nodes are dynamically connected by means of wireless links and to form an entire network. Then the proposed FSR-LBEER technique has an ability to maintain the constant load among the multiple routes whenever the link failure occurs. The process of the load-balanced routing is explained in the following sections.

3.1 System model

The MANET is organized in a directed graphical form g = (v, e), where the number of mobile nodes $\{Mn_1, Mn_2, Mn_3, \dots, Mn_n\}$ are distributed in a squared area m * m' circumstances and 'e' denotes the link between the nodes within the communication range ' T_c '. The network initiates the source node 'Sn' and finds the neighboring node 'Nn' for transmitting the data packets $p_1, p_2, p_3 \dots, p_m$ to the destination node 'Dn'. The source node finds the neighboring node which having maximum energy E_{Mn} , bandwidth B_w , Minimum distance $dist_{Mn}$.

3.2 Mathematical model

Initially, the proposed FSR-LBEER technique uses Forward Stepwise Regression to find the neighboring nodes. A forward stepwise regression is a machine learning technique used for estimating the relationships between mobile nodes and node behaviors. Here the three behaviors are used to find the neighboring nodes such as energy, bandwidth, and distance.

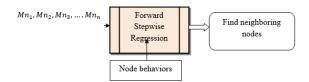


Figure 2 Forward Stepwise Regression-based neighboring node selection

Figure 2 given above demonstrates the block diagram of the proposed technique to find neighboring nodes. Let us consider the mobile nodes positioned in the two-dimensional space and the coordinated are denoted as $(p_1, q_1)(p_2, q_2)$. The distance between the mobile nodes are estimated as follows,

$$D_{(p,q)} = \sqrt{(p_2 - p_1)^2 + (q_2 - q_1)^2}$$
(1)

Where, $D_{(p,q)}$ denotes a distance between the two mobile nodes. After that, the residual energy of the node is measured based on total energy and consumed energy. The residual energy of the node is mathematically expressed as follows, $R_{(M_n)} = Total_E - Cons_E$ (2)

Where, $R_{(M_n)}$ indicates residual energy of the mobile node, $Total_E$ indicates the total energy of the mobile node, $Cons_E$ denotes the consumed energy of the mobile nodes. Then the other node behavior is the bandwidth consumption which measured using the following equation

$$Band_{cons} = (Band_T - Band_a)$$
 (10)

Where, $Band_{cons}$ denotes a bandwidth consumption, $Band_T$ denotes a total bandwidth, $Band_a$ indicates an available bandwidth. Then the regression function analyzes the node behavior with the threshold value.

$Q = \begin{cases} \arg \min D_{(p,q)} \&\& (R_{(M_n)} > R_T) \&\& (Band_{cons} < Band_{Th}), select for the events of the event of the event$

Where, Q denotes an output of the regression function, arg min denotes an argument of the minimum function of the distance between the node ' $D_{(p,q)}$ ', $R_{(M_n)}$ denotes residual energy of the node, R_T denotes a threshold, $Band_{cons}$ denotes a bandwidth consumption, $Band_{Th}$ denotes a threshold of bandwidth consumption. The regression function finds the neighboring forward node selection which having minimum distance, lesser residual energy than the threshold, lesser bandwidth consumption than the threshold. This process gets repeated until it reaches the destination node.

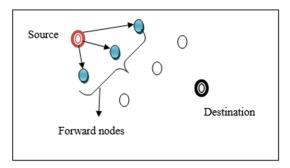


Figure 3 forward node selection

Figure 3 illustrates the directed graphical model of the MANET where the source node 'Sn' represents brown in color and the destination node is represented by black color. Between the source and a destination node, the forward node is represented by the blue color for reliable data transmission.

3.3 Route path discovery

After finding the neighboring node, the multiple route paths are created between the source and destination through the request messages distribution. The control messages such as route request req_r and route reply rep_r are distributed between the nodes. The source node initiates to transmit the route request to the destination node via selected neighboring node

$$Sn \stackrel{\text{req}_{r}}{\Longrightarrow} \sum_{i=1}^{n} (Nn_{i}) \stackrel{\text{req}_{r}}{\Longrightarrow} Dn \tag{5}$$

From (5), Sn indicates the source node sends a route request packet req_r packet to destination 'Dn' through the selected intermediate nodes (Nn_i). Upon receiving the request message from the source node, then the destination node sends replies back to the source node.

$$Sn \stackrel{\operatorname{rep}_{\Gamma}}{\longleftarrow} \sum_{i=1}^{n} (Nn_i) \stackrel{\operatorname{rep}_{\Gamma}}{\longleftarrow} Dn$$
 (6)

Where, 'rep_r' denotes a reply message sent from destination (Dn) to the source node (Sn) through the neighboring nodes (Nn_i) . Based on these two message transmission, the multiple routes are created from the source to the destination end.

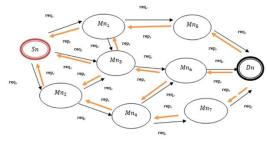


Figure 4 route paths discovery

Figure 4 given above illustrates the multiple route paths discovery between the source (Sn) and destination (Dn) via the selected neighboring nodes. The route paths from the above directed graphical structure are listed in table 1.

	1	
Rout	Routing Paths from Source	Hops
e	to Destination	
paths		
R_1	$Sn \rightarrow Mn_1 \rightarrow Mn_5 \rightarrow Dn$	2
R 2	$Sn \to Mn_3 \to Mn_6 \to Dn$	2
R_3	$Sn \rightarrow Mn_3 \rightarrow Mn_1 \rightarrow$	3
	$Mn_5 \rightarrow Dn$	
R_4	$Sn \rightarrow Mn_2 \rightarrow Mn_4 \rightarrow$	3
	$Mn_7 \rightarrow Dn$	
R_{5}	$Sn \rightarrow Mn_2 \rightarrow Mn_4 \rightarrow$	3
	$Mn_6 \rightarrow Dn$	

Table 1 available route paths

Table 1 illustrates the multiple route paths between source and destination. There are five route paths R_1, R_2, R_3, R_4, R_5 as shown in table 1. The third column indicates the number of hops between the source and destination.

3.4 Route maintenance

Once the route paths are established, the source node starts to perform the data transmission. During the data transmission, any link failure occurs due to node mobility. In this case, the proposed FSR-LBEER technique performs route maintenance to choose the alternate stable route for minimizing the packet loss. Therefore, maintaining the link stability among randomly deployed mobile nodes is essential for effective communication in MANET. The proposed technique measures the link connectivity between the nodes. The link from the node Mn_i to node Mn_j is connected at a particular time instant 't' is estimated as given below,

$$L(Mn_i \to Mn_j) = \begin{bmatrix} \frac{T_c}{D_{(p,q)}} \end{bmatrix}$$
(7)

Where, $L(Mn_i \rightarrow Mn_j)$ indicates link connectivity between the two nodes Mn_i and Mn_j , T_t indicates a communication range of mobile node, $D_{(p,q)}$ is the distance between the two nodes. The transmission range of the mobile node is always greater than the distance between the nodes (i.e. $T_t > D_{(p,q)}$). If the estimated link connectivity is better than the predefined threshold(φ_t), then the two nodes are connected at a particular time and the link between the node is stable. The node selects the alternate route with a stable link to minimize the packet loss and balances the load between the mobile nodes. This in turn increases the data delivery and minimizes the packet loss. The algorithmic process of the proposed FSR-LBEER technique is described as given below,

Algorithm 1: Forward Stepwise Regression-based			
Load Balanced Energy Efficient Routing			
Input: number of mobile nodes			
$Mn_1, Mn_2, Mn_3, \dots, Mn_n$, Number of data packets			
$p_1, p_2, p_3, \dots, p_m$			
Output: Improve energy efficient load-balanced			
routing			
Begin			
For each <i>Mn_i</i>			
Measure $D_{(p,q)}, R_{(M_n)}, Band_{cons}$			
For each Mn_i			

Analyze the behaviours with threshold			
If { $arg \min D_{(p,q)} \&\& (R_{(M_n)} >$			
R_T) && (Band _{cons} < Band _T)} then			
Mn_i is selected as forward node			
else			
Find another forward node			
End if			
End for			
// Route discovery			
Construct route paths between the source and			
destination			
Sn sends req _r to destination <i>i.e.Sn</i>			
$\stackrel{\operatorname{req}_{r}}{\Longrightarrow} \sum_{i=1}^{n} (Nn_{i}) \stackrel{\operatorname{req}_{r}}{\Longrightarrow} Dn$			
Dn sends rep _r to source I.e. $Sn \stackrel{\text{rep}_r}{\longleftarrow} \sum_{i=1}^n (Nn_i)$			
$\stackrel{\text{rep}_{\Gamma}}{\longleftarrow} Dn$			
Obtain multiple routes			
Sn sends a data packet $p_1, p_2, p_3, \dots, p_m$ to Dn			
// Route maintenance			
for each route R_i			
for node Mn_i and node Mn_j			
Calculate link connectivity $L(Mn_i \rightarrow Mn_j)$			
if $(L(Mn_i \rightarrow Mn_i) > \varphi_t)$ then			
Node Mn_i and Mn_i are connected at time			
ʻt'			
The link between the node is stable			
Select the stable route			
else			
Node Mn_i and Mn_i are not connected at			
time 't'			
Link between the node is not stable			
The route is not selected			
end if			
Route the data packets and balances the load			
end for			
end for			
end			

The algorithmic process of the energy-efficient loadbalanced routing in MANET. For each node in the MANET, three different behaviors are estimated and analyzed. The stepwise regression function analyzes the node behavior with the threshold value. If the node has minimum distance and lesser energy consumption as well as bandwidth utilization is selected as a forwarding node. Otherwise, the nodes are not selected as a forwarding node. After selecting the forwarding nodes, the route paths are constructed between source and destination. The route path discovery is carried out by distributing the two control messages from the source to the destination and vice versa. Then the source node starts to transmit the data packets along the route path. If any link failure occurs, the node finds the alternative route which has a stable link is chosen for efficient transmission. As a result, the loads between the mobile nodes are balanced and minimize the packet drops.

IV. SIMULATION SETTINGS

The simulation of the FSR-LBEER technique and existing methods are implemented using the NS2.34 network simulator. In order to conduct better simulation, a totally 500 mobile nodes are distributed in a squared area (1100 m * 1100 m) in MANET. For each mobile node in the network, the residual energy, bandwidth consumption is measured to find the neighboring node. The route paths are constructed with the help of control messages. Then the source node performs the data packet transmissions. Whenever the link failure occurs, the stable route is chosen for efficient transmission. To improve the energy-efficient load-balanced routing, a Random Waypoint model is used as a mobility model. The mobile nodes are moved in the network with a speed of 0 to 20m/sec. The total simulation time is set as 300 sec. The Dynamic Source Routing (DSR) protocol is implemented for scalable and reliable routing in MANET. The simulation parameters with the values are listed in table 7.

Simulatio	Values
n	
parameter	
S	
Network	NS2.34
Simulator	
Simulatio	1100 m * 1100 m
n area	
Number	50,100,150,200,250,300,350,400,450,
of mobile	500
nodes	
Number	25,50,75,100,125,150,175,200,225,25
of data	0
packets	

Mobility	Random Waypoint model
model	
Nodes	0-20 m/s
speed	
Simulatio	300sec
n time	
Routing	DSR
Protocol	
Number	10
of runs	

V. PERFORMANCE ANALYSES

Performance analysis of the proposed FSR-LBEER technique and two existing methods HM-MPR [1], MCLMR [2] are evaluated with different metrics such as packet delivery ratio, packet drop rate, end to end delay, throughput, and routing overhead. The performance of different methods is analyzed with the help of a table and graphical representation. The parameters are described as given below,

Packet delivery ratio: It is defined as the data packets are correctly received to the total number of (i.e. no. of) data packets transmitted from the source mobile node. The delivery ratio is mathematically estimated as given below,

$$Ratio_{PD} = \left[\frac{No.of \ packet \ received}{No.of \ packets}\right] * 100 \tag{8}$$

Where, $Ratio_{PD}$ symbolizes the packet delivery ratio is measured in the unit of percentage (%).

Packet drop rate: The packet drop rate is measured as the ratio of no. of data packets dropped to the total number of data packets transmitted. Therefore, the packet drop rate is estimated as follows,

$$Rate_{PD} = \left[\frac{No.of \ packet \ received}{No.of \ packets}\right] * 100 \tag{9}$$

Where $Rate_{PD}$ symbolizes the packet drop rate which is measured in terms of percentage (%).

End to end delay: It is measured based on the expected arrival time of the data packets and the actual arrival time of the packet at the destination end. The overall end to end delay is measured using the following expression,

$$D_{ETE} = [T_{actual}] - [T_{ex}]$$
(10)

Where, D_{ETE} represents the end to end delay, T_{ex} denotes an expected arrival time and T_{actual} symbolizes the actual arrival time. The overall end to end delay is estimated in terms of milliseconds (ms).

Throughput: It is defined as the size of the packets delivered at the destination end at a specific time. The throughput is mathematically estimated as given below,

$$T_{put} = \left(\frac{\text{size of packets received(bits)}}{\text{time (sec)}}\right)$$
(11)

Where, ' T_{put} ' symbolizes the throughput. The throughput is measured in terms of bits per second (bps).

Routing overhead: The overhead is defined as the amount of time taken to route the data packet from source to destination. The routing overhead is estimated as given below,

From (22), '*Route*_{overhead} indicates a routing overhead measured in the unit of milliseconds (ms).

Table III packet delivery ratio

Table III packet delivery ratio				
No. of	Packet delivery ratio (%)			
data	FSR-	HM-	MCLMR	
packets	LBEER	MPR		
25	88	84	80	
50	92	88	84	
75	93	87	83	
100	90	85	82	
125	93	88	85	
150	94	87	84	
175	92	86	83	
200	90	85	81	
225	93	84	80	
250	94	88	82	

Table III describes the result of the packet delivery ratio using three different methods. The packet delivery ratio is measured based on the number of data packets taken from 25 to 250. For the different counts of the input data packets, the different results of the packet delivery ratio are observed. The observed results indicate that the FSR-LBEER technique outperforms well in terms of achieving a higher delivery ratio than the existing routing techniques. This is proved through the statistical evaluation. By considering 25 data packets being sent from the source node, 22 data packets are successfully received at the destination end using the FSR-LBEER technique and the packet delivery ratio is 88%. Whereas 21 and 20 data packets are successfully received at the destination by applying two existing routing techniques HM-MPR [1], MCLMR [2], and their percentage of packet delivery ratio are 84% and 80% respectively. Among the three different routing techniques, the FSR-LBEER technique increases the packet delivery ratio. The observed results of the proposed routing technique are compared to the packet delivery results of the existing routing techniques. The obtained comparison results indicate that the average packet delivery ratio is increased by 7% when compared to [1] and 12% when compared to [2].

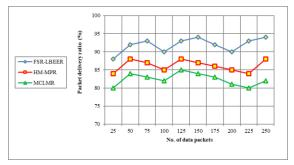


Figure 5 packet delivery ratio versus no. of data packets

Figure 5 indicates the simulation results of the packet delivery ratio versus the number of data packets taken in the ranges from 25 to 250. The test is conducted for different numbers of data packets and different results are observed. As illustrated in figure 5, the numbers of data packets are considered in the horizontal axis and the simulation results are obtained at the vertical axis. From the result, it is observed that the packet delivery ratio is comparatively higher in the proposed FSR-LBEER technique and it compared to existing methods. The reason is that the FSR-LBEER technique selects the Forward Node Selective Stepwise Regression to analyze the mobile node behaviors such as residual energy, lesser bandwidth consumption, and the minimum distance is chosen as the neighboring node. With the selected neighboring

nodes, the route paths are constructed to deliver the data packets efficiently. As a result, a higher packet delivery ratio is achieved.

Table IV Packet drop rate			
No. of	Packet drop rate (%)		
data	FSR-	HM-	MCLMR
packets	LBEER	MPR	
25	12	16	20
50	8	12	16
75	7	13	17
100	10	15	18
125	7	12	15
150	6	13	16
175	8	14	17
200	10	17	19
225	7	15	20
250	6	12	18

Table IV reports the simulation results of the packet drop rate with respect to the number of data packets. From the results of all the three routing techniques, the FSR-LBEER technique minimizes the packet drop rate. Let us consider 25 data packets being sent from the source node, 3 data packets are dropped at the destination end using the FSR-LBEER technique and the drop percentage is 12%. Similarly, 4 and 5 data packets are dropped and their percentages are 16% and 20% using HM-MPR [1], MCLMR [2]. The observed statistical results of the FSR-LBEER technique is compared to the packet drop rate of the existing routing techniques. The average comparison results show that the packet delivery ratio of the FSR-LBEER technique is increased by 42% and 54% when compared to existing [1] [2] respectively.

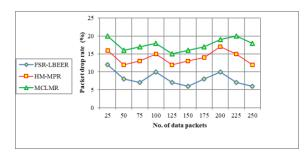


Figure 6 packet drop rate versus no. of data packets

Figure 6 shows the simulation results of the packet drop rate using different routing techniques FSR-

LBEER technique HM-MPR [1], MCLMR [2]. As shown in figure 6, the drop rate of the FSR-LBEER technique is represented by the blue color line chart. The red and green color lines indicate the packet drop rate of the existing routing techniques [1] [2] respectively. The plot indicates that the packet drop rate is reduced using the proposed FSR-LBEER technique. This is due to the FSR-LBEER technique performs load-balanced routing to minimize the packet drop. While transmitting the data packets, the link failure occurs due to the node movement. In this case, the mobile node selects the alternate stable route for continuous data delivery and balances the load across the mobile nodes. This helps to minimize the packet drop rate.

No. of	End to end delay (ms)			
data	FSR-	HM-	MCLMR	
packets	LBEER	MPR		
25	9	11	12	
50	10	12	14	
75	11	13	15	
100	12	14	16	
125	14	16	20	
150	16	18	21	
175	17	20	22	
200	19	21	23	
225	21	23	25	
250	23	26	28	

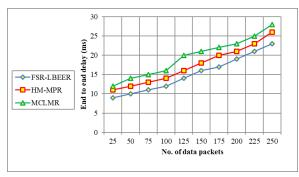


Figure 7 end to end delay versus no. of data packets

Table V and figure 7 depict the simulation results of the end delay versus the number of data packets taken in the counts from the 25 to 250. The simulation analysis of the end to end delay during the number of data packets being transmitted is estimated as shown in figure 7. While increasing the number of data

packets, the end to end delay of the data transmission gets increased for all the methods. But comparatively, the chart indicates that the delay is minimized using the FSR-LBEER technique. The main reason for this achievement is the FSR-LBEER technique firstly finds the energy-efficient and lesser bandwidth utilization nodes which help to obtain the data packets. Besides, the alternate stable link selection is performed whenever the link failure occurs and hence it minimizes delay of data transmission. As a result, the end to end delay of the FSR-LBEER technique is considerably reduced. The obtained results of the FSR-LBEER technique is compared to the existing results. The average end to end delay is considerably minimized by 13% and 23% when compared to HM-MPR [1], MCLMR [2] respectively.

Table VI Throughput

		01		
Data	Throughput (bps)			
packet	FSR-	HM-	MCLMR	
size (KB)	LBEER	MPR		
15	190	170	160	
30	290	240	220	
45	360	330	300	
60	460	420	380	
75	530	490	450	
90	650	580	530	
105	770	670	630	
120	880	790	740	
135	1050	910	840	
150	1260	1090	960	

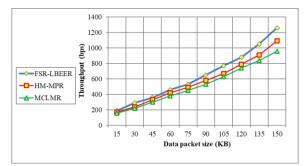
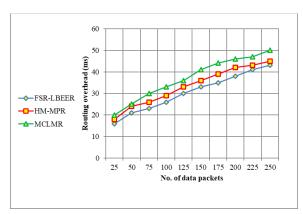


Figure 8 throughput versus no. of data packets

Table VI and figure 8 depict the performance results of the throughput versus the number of data packets. As shown in the above graph, the horizontal axis indicates the size of data packets being sent from the source node and the vertical axis exposes the number of packets successfully received in terms of the bits per According to the observed results, the second. proposed FSR-LBEER technique delivers higher sizes of the data packets per second. Let us consider 15KB size of data packets considered and it is transmitted from the source node. By applying the FSR-LBEER technique, 190 bits of the data packets are delivered at the destination end. Whereas by applying the HM-MPR [1], MCLMR [2], the 170 bits, and 160 bits of data packets being successfully received at the destination node. The different results of throughput are obtained for three different methods. The viewed results designate that the FSR-LBEER technique increases the throughput by 13% and 23% when compared to existing routing techniques. This development is accomplished by selecting the energyefficient and lesser bandwidth utilization nodes to improve data delivery. Besides, a stable link between the nodes is also used to improve the throughput.

Table	VII	Routing	overhead
-------	-----	---------	----------

No. of	Routing overhead (ms)		
data	FSR-	HM-	MCLMR
packets	LBEER	MPR	
25	16	18	20
50	21	24	25
75	23	26	30
100	26	29	33
125	30	33	36
150	33	36	41
175	35	39	44
200	38	42	46
225	41	43	47
250	43	45	50



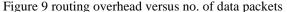


Table VII and figure 9 displays the performance results of routing overhead with respect to different numbers of data packets. For each method, 10 different runs are conducted based on the number of data packets. As revealed in figure 8, the routing overhead is considerably minimized using the FSR-LBEER technique. The simulations are conducted for 25 data packets being sent from the source node, the routing overhead is observed using the proposed FSR-LBEER technique is 16ms whereas the observed routing overhead of HM-MPR [1], MCLMR [2] are 18ms and 20ms respectively. Among three different routing methods, the proposed FSR-LBEER technique comparatively minimizes the routing overhead. The observed results of the proposed FSR-LBEER technique are compared to the existing results. Ten results are obtained for each method. The average of ten results indicates that the routing overhead of the FSR-LBEER technique is significantly reduced by 9% when compared to [1] and 18% when compared to a [2]. The major reason for the lesser routing overhead is the energy-efficient node selection. The node which has the higher residual energy performs well and rapidly distributes the multiple packets with minimum time consumption. The proposed regression function analyzes the node behavior and finds the well efficient node to route the data packets with minimum time.

CONCLUSION

A novel technique called FSR-LBEER is introduced for load-balanced energy-efficient routing in MANET. The FSR-LBEER technique finds the multipath routing to improve the effectiveness of data delivery. The main aim is to propose an adaptive solution to improve throughput and data delivery by analyzing the node performance behaviors such as energy, bandwidth. Moreover, a forward stepwise regression is applied to examine behavior analysis. Based on the analysis, the best forward node is chosen to route the data packets. After finding the nodes, the multiple paths are constructed through the request and reply message distributions. Finally, the link stability-based route maintenance is carried out to achieve better throughput and minimizes the end to end delay. The FSR-LBEER technique is implemented using the Network Simulator and different types of routing parameters are discussed with different routing techniques. The proposed FSR-LBEER technique shows that our simulation results offers a better energy efficient load balancing with minimum packet loss and increases the packet delivery and throughput.

REFERENCES

- N.S.Saba Farheen, Anuj Jain, "Improved routing in MANET with optimized multi path routing fine tuned with hybrid modeling", Journal of King Saud University - Computer and Information Sciences, Elsevier, 2020, Pages 1-8
- [2] Valmik Tilwari, R. Maheswar, P. Jayarajan, T. V. P. Sundararajan, MHD Nour Hindia, Kaharudin Dimyati, Henry Ojukwu & Iraj Sadegh Amiri, "MCLMR: A Multicriteria Based Multipath Routing in the Mobile Ad Hoc Networks", Wireless Personal Communications, Springer, Volume 112, 2020, Pages 2461–2483
- [3] M. Rajashanthi and K. Valarmathi, "Energyefficient multipath routing in networking aid of clustering with OGFSO algorithm", Soft Computing, Springer, Volume 24, 2020, Pages 12845–12854
- [4] Peng Li, Lu Guo and Fang Wang, "A Multipath Routing Protocol with Load Balancing and Energy Constraining Based on AOMDV in Ad Hoc Network", Mobile Networks and Applications, Springer, 2019, Pages 1-10
- [5] Nagendar Yamsani, Bura Vijay Kumar, Srinivas Aluvala, Mahesh Dandugudum, G. Sunil Reddy, "An Improved Load Balancing in MANET Using on-Demand Multipath Routing Protocol", International Journal of Engineering &Technology, Volume 7, 2018, Pages 222-225
- [6] Tongguang Zhang, Shuai Zhao, Bo Cheng, "Multipath Routing MPTCP-Based Data Delivery Over Manets" IEEE Access, Volume 8, 2020, Pages 32652 – 32673
- [7] Arockiasamy Karmel, Varadarajan Vijayakumar & Radhakrishnan Kapilan, "Ant-based efficient energy and balanced load routing approach for optimal path convergence in MANET", Wireless Networks, 2019, Pages 1-13
- [8] Santosh Kumar Das, Sachin Tripathi, "Intelligent energy-aware efficient routing for MANET", Wireless Networks, Springer, Volume 24, Issue 4, May 2018, Pages 1139–1159

- [9] Valmik Tilwari, Kaharudin Dimyati, MHD Nour Hindia, Anas Fattouh, and Iraj Sadegh Amiri, "Mobility, Residual Energy, and Link Quality Aware Multipath Routing in MANETs with Qlearning Algorithm", Applied Science, Volume 9, 2019, Pages 1-23
- [10] Mohammed Ahmed Jubair, Salama A. Mostafa, Ravie Chandren Muniyandi, Hairulnizam Mahdin, Aida Mustapha, Mustafa Hamid Hassan, Moamin A. Mahmoud, Yasir Amer Al-Jawhar, Ahmed Salih Al-Khaleefa, and Ahmed Jubair Mahmood, "Bat Optimized Link State Routing Protocol for Energy-Aware Mobile Ad-Hoc Networks, Symmetry, Volume 11, 2019, Pages 1-22
- [11] Sheng Hao, Huyin Zhang & Mengkai Song, "A Stable and Energy-Efficient Routing Algorithm Based on Learning Automata Theory for MANET", Journal of Communications and Information, Springer, Volume 3, 2018, Pages 52-66
- [12] Daeho Kang, Hyung-Sin Kim, Changhee Joo, and Saewoong Bahk, "ORGMA: Reliable Opportunistic Routing with Gradient Forwarding for MANETs", Computer Networks, Elsevier, Volume 131, February 2018, Pages 52-64
- [13] V.R.Kavitha and M.Moorthi, "A quality of service load balanced connected dominating set– stochastic diffusion search (CDS–SDS) network backbone for MANET", Computer Networks, Elsevier, Volume 151, 2019, Pages 124-131
- [14] J. Deepa and J. Sutha, "A new energy-based power-aware routing method for MANETs", Cluster Computing, Springer, Volume 22, 2019, Pages 13317-13324
- K. Anish Pon Yamini, K.Suthendran, T.Arivoli, "Enhancement of energy efficiency using a transition state mac protocol for MANET", Computer Networks, Elsevier, Volume 155, 2019, Pages 110-118
- [16] L. Femila and M. Marsaline Beno, "Optimizing Transmission Power and Energy Efficient Routing Protocol in MANETs", Wireless Personal Communications, Springer, Volume 106, 2019, Pages 1041-1056
- [17] Dhananjay Bisen & Sanjeev Sharma, "An Energy-Efficient Routing Approach for

Performance Enhancement of MANET through Adaptive Neuro-Fuzzy Inference System", International Journal of Fuzzy Systems, Springer, Volume 20, 2018, Pages 2693-2708

- [18] Jaspreet Singh, C. S. Rai, "An efficient load balancing method for ad hoc networks", International Journal of communication system, Wiley, Volume 31, Issue 5, 2018, Pages 1-25
- [19] Hany Ramadan, Ben Bella S. Tawfik, Alaa El Din M. Riad, "Energy aware routing algorithm in MANET using linear programming", Computer Systems Science and Engineering, Volume 33, Issue 6, Pages 421-428
- [20] Ibrahim Kacem, Belkacem Sait, Saad Mekhilef, Nassereddine Sabeur, "A New Routing Approach for Mobile Ad Hoc Systems Based on Fuzzy Petri Nets and Ant System", IEEE Access, Volume 6, 2018, Pages 65705 – 65720